## Promo Code Redemption Guide



KG5C

### Step 1:

Click **Sign in** at top right-hand side, visit <u>www.GSC.com.my</u>



### Step 2:

Select **"Sign Up"** at top, fill up the necessary information.

Alternatively, you may **sign in** to an existing account (skip step 3)



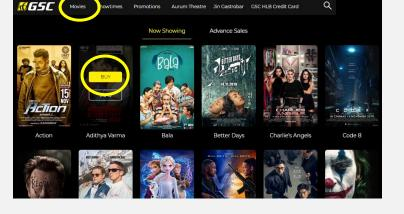
### Step 3:

Must tick "By submitting this form..." first, then click "Submit".



### Step 4:

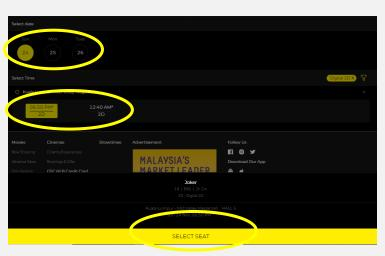
Select Spider Man: No Way Home, then click on **"Buy"** 



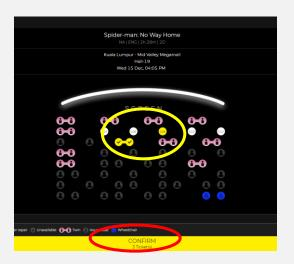


# **Step 5:**Select your

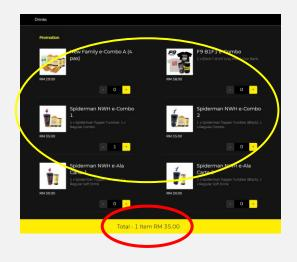
Date/Location/Time, then click "Select Seat"







# | Spider-man: No Way Home | NA| ENG| 2h 28m | 120 | NA| ENG| 2h 26m | NA





### Step 6:

Select seat/(s), then click "Confirm".



### Step 7:

Check if correct, and click "Confirm".



### Step 8:

Select any e-combo\* you like, click "Confirm".

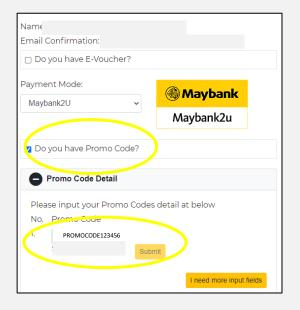
\*You may select any number of e-combo items together with your redemption, however you will have to pay the full price for the e-combo items\*

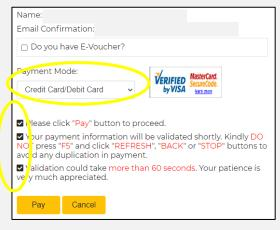


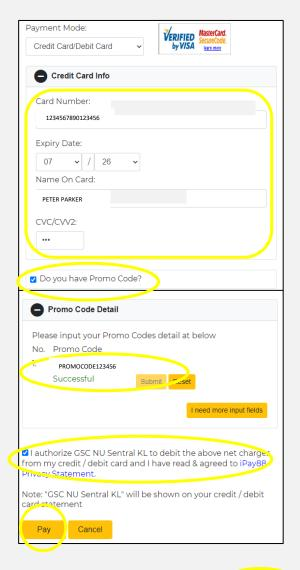
### Step 9:

Check all details, please tick **"I agree to..."**, then click **"Confirm".** 











### Step 10.1 (Other payment methods):

Select payment method, then tick "Do you have Promo code?"

Fill in promo code and click "Submit"

### OR

### Step 10.2.1 (Credit/Debit Card):

Select **payment method,** then tick all the below and click "**Pay**"



### Step 10.2.2 (Credit/Debit Card):

For credit card payment method, you will need to **key-in your credit** card details.

Tick "**Do you have Promo code?**", fill in promo code and click "**Submit"**, *Successful* will show.

Tick "I authorize..." and click "Pay"



### Step 11:

Total payment will be showed, proceed to pay for booking fees and e-combo items (if any).